# Web of Science & InCites Research data integration

Marcin Kapczynski

Customer Success, Solution Specialist

Scientific & Academic Research June 2018



# **2018 Web of Science Development Themes**



# Differentiate our discovery capabilities

Responding to researcher needs around Open Access, full text, and research data



# Improve ease-of-use of analytics Expanding the value of insights immediately available to users



# **Unmatched quality and quantity**

Improving content breadth and immediacy while maintaining quality indexing & vity



# **Open Access identification**

Web of Science		Clarivate Analytics
Search	My Tools - Searches and alerts - Se	arch History Marked List
Results: 50,939 (from Web of Science Core Collection)	Sort by: Date Times Cited Usage Count Relevance More *	
You searched for: TOPIC: (microbio me or microbiota)More	Select Page 🗗 🖬 5K Save to EndNote online 🔹 Add to Marked List Citation	Report feature not available. [?]
🌲 Create Alert		🚞 Analyze Results
Refine Results	I. H-1 NMR-Based Metabolic Profiling of Urine from Mice Fed Lentinula edodes-Derived Polysaccharides By: Xu, Xiaofei; Yang, Jiguo; Ning, Zhengxiang; et al. POLISH JOURNAL OF FOOD AND NUTRITION SCIENCES Volume: 68 Issue: 3 Pages: 207-216 Published: SEP 2018	Times Cited: 0 (from Web of Science Core Collection) Usage Count ~
Search within results for	Gs:F:X <sup>(a)</sup> Free Full Text from Publisher          Image: Signal Antiperson Control (Control Antiperson Control Ant	Times Cited: 0
Filter results by:	capacity and metabolic syndrome-associated enzymes	(from Web of Science Core Collection)
Highly Cited in Field (1,702)	By: Burgos-Edwards, Alberto; Jimenez-Aspee, Felipe; Theoduloz, Cristina; et al. FOOD CHEMISTRY Volume: 258 Pages: 144-155 Published: AUG 30 2018	Usage Count 🗸
🗆 🤣 Hot Papers in Field (44)	Øs-F-X         Full Text from Publisher         View Abstract	
Image: Second system       Image: Second system         Image: Second system       Associated Data (1,655)         Refine	<ul> <li>3. Fertilizer N application rate impacts plant-soil feedback in a sanqi production system</li> <li>By: Wei, Wei; Yang, Min; Liu, Yixiang; et al.</li> <li>SCIENCE OF THE TOTAL ENVIRONMENT Volume: 633 Pages: 796-807 Published: AUG 15 2018</li> </ul>	Times Cited: 0 (from Web of Science Core Collection)
Publication Years 🔹 🔻	OstFix         Full Text from Publisher         View Abstract	Usage Count 🗸
<ul> <li>2018 (4,267)</li> <li>2017 (10,634)</li> <li>2016 (8,598)</li> <li>2015 (6,602)</li> <li>2014 (5,037)</li> </ul>	4.       Responses of stream microbes to multiple anthropogenic stressors in a mesocosm study         By: Nuy, Julia K.; Lange, Anja; Beermann, Arne J.; et al.         SCIENCE OF THE TOTAL ENVIRONMENT Volume: 633 Pages: 1287-1301 Published: AUG 15 2018         Osterix       Image: Comparison of the published in the publ	Times Cited: 0 (from Web of Science Core Collection) Usage Count ~
more options / values Refine Web of Science Categories MICROBIOLOGY (10.376)	5.       Microbiota of lutefisk, a Nordic traditional cod dish with a high pH         By: Lunestad, Bjorn Tore; Grevskott, Didrik Hjertaker; Roiha, Irja Sunde; et al.         FOOD CONTROL. Volume: 90 Pages: 312-316 Published: AUG 2018         Øs-F-X       Full Text from Publisher         View Abstract	Times Cited: 0 (from Web of Science Core Collection) Usage Count ~

# 6

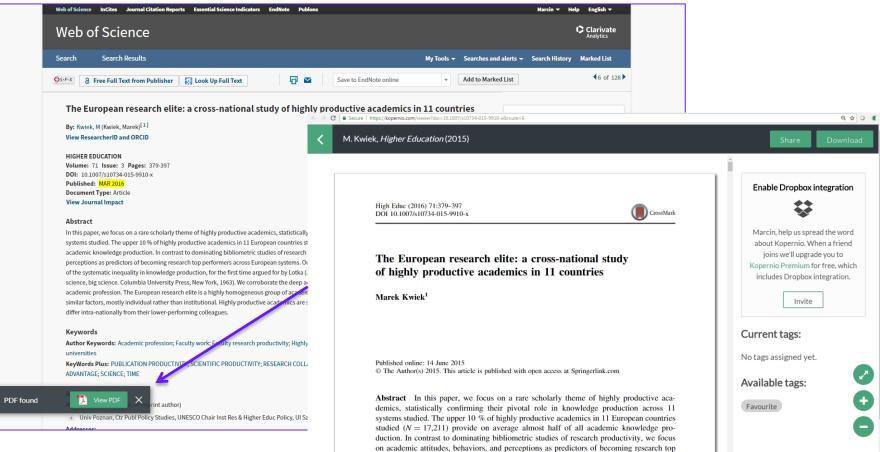
Article-level Open Access identification helps you find legally available Gold, Hybrid Gold, and Green articles.

Оре	en Access	
	ll Open Access (12,239,89	4)
	Gold or Bronze (11,025,171)	
	Green Published (777,026)	
	Green Accepted (437,697)	
	n more about Open Access ioning in Web of Science	
	Re	fine



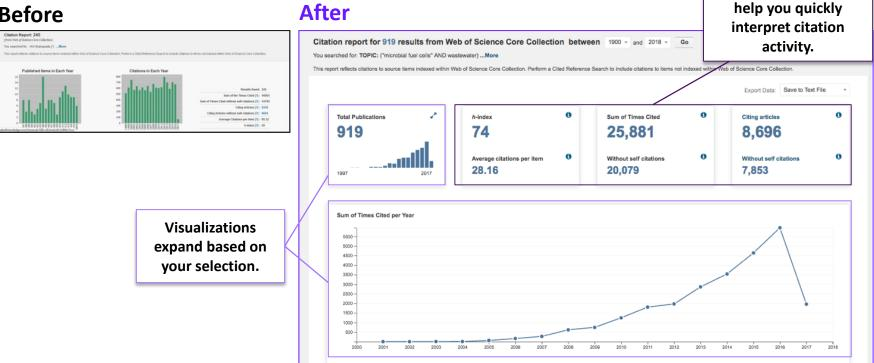
# Full text retriever - Kopernio

https://www.kopernio.com/



# **2017** Analytics Enhancement: Citation Report Redesign

## **Before**





**Reformatted metrics** 

# **Analyze Results Redesign**

# Before

Set display options:	Sort by:
Show the top 10 v Results. Minimum record count (threshold): 2	Record count Selected field
	Show the top 10 TResults.

- See information immediately, and change the field for your analysis with a single mouse-click.
- **Export visualizations** directly to your desktop.

### After

Web of Science						Clarivate Analytics
<b>Results Analysis</b> < <back page<="" previous="" th="" to=""><th>Showing 62,511 records for TOPIC: (pe</th><th>erovskite)</th><th></th><th></th><th></th><th></th></back>	Showing 62,511 records for TOPIC: (pe	erovskite)				
Web of Science Categories						
Publication Years		of results 20 🔻		Update Graph	🛓 Downlo	
Document Types	3,177 CHINESE ACADEMY	1,582 RUSSIAN ACADEMY	986 UNIVERSITY OF	973 TOHOKU UNIVERSITY	911 NATIONAL INSTITUTE	802 INDIAN INSTITUTE OF TECHNOLOGY
Organizations-Enhanced	SCIENCES	OF SCIENCES	OF CALIFORNIA SYSTEM	OF ADVANCED INDUSTRIAL SCIENCE TECHNOLOGY		OF TECHNOLOGY IIT
Funding Agencies		1,314			AIST	
Authors	2,571		762 COUNCIL	709 MAX	705 NATIONAL	701 TSINGHUA UNIVERSITY
Source Titles	CENTRE NATIONAL DE		OF SCIENTIFIC INDUSTRIAL RESEARCH CSID	MAX PLANCK SOCIETY	NATIONAL INSTITUTE OF MATERIALS SCIENCE NIMS JAPAN	ē ÜNIVĒRŠĪTY .S
Book Series Titles	ŘĚCHERCHE SCIENTIFIQUE CNRS	1,225 CONSEJO SUPERIOR	717 KYOTO		NIMS JAPAN	
Conference/Meeting Titles	2,097	DE INVESTIGACIONES CIENTIFICAS CSIC	ÜNĪVĒRSITY	679 CONSIGLIO		645 UNIVERSITY
Countries/Regions	UNITED STATES DEPARTMENT	1,014 TOKYO	709 Japan	CONSIGLIO NAZIONALE DELLE 677	OF CHICAGO	
Editors	ENERGY DOE	INSTITUTE OF TECHNOLOGY	JAPAN SCIENCE TECHNOLOGY AGENCY JST	NANJING UNIVERSIT	Ŷ	
Group Authors						
Languages	Sort by Record count   Show 25	Minimum record count	1			Update Table
Research Areas	Use the checkboxes below to view the records. Y	/ou can choose to view those selecte	d records, or you can excl	ude them (and vie	w the others).	
Grant Numbers	Select Field: Organizations-Enhanced			Record Count	% of 62511	Bar Chart

# Associated Data in the Web of Science Core Collection

Web of Science		Clarivate Analytics
Search	My Tools 🕶	Search History Marked List
Results: 3,406 (from Web of Science Core Collection)	Sort by: Date Times Cited Usage Count Relevance More *	▲ Page 1 of 341 ▶
You searched for: TOPIC: (climat* n ear/1 chang*)More	Select Page SK Save to EndNote online Add to Marked List	III Create Citation Report
🌲 Create Alert		🗮 Analyze Results
Refine Results Search within results for	1.       Multiscale change in reef coral species diversity and composition in the Tropical Eastern Pacific         Associated Data       By: Gomez, Catalina G.; Gonzalez, Andrew; Guzman, Hector M.         CORAL REEFS       Volume: 37         Issue: 1       Pages: 105-120         Pages: 105-120       Published; MAR 2018         Strict:       Full Text from Publisher         View Abstract	Times Cited: 0 (from Web of Science Core Collection) Usage Count ~
Filter results by:	<ul> <li>2. Effects of thermal stress and nitrate enrichment on the larval performance of two Caribbean reef corals</li> </ul>	Times Cited: 0 (from Web of Science Core Collection)
<ul> <li>Highly Cited in Field (89)</li> <li>Ø pen Access (2,387)</li> </ul>	■ Associated Data By: Serrano, Xaymara M.; Miller, Margaret W.; Hendee, James C.; et al. CORAL REEFS Volume: 37 Issue: 1 Pages: 173-182 Published: MAR 2018	Usage Count 🛩
Associated Data (3,406)	STFX Full Text from Publisher View Abstract	
Associated Data     Articles with associated data m     Articles with associated data m     study, or data repository in the     that may be accessed for poten     201	Data Citation Index	Times Cited: 0 (from Web of Science Core Collection) Usage Count ~
2013 (391)	OsrF-X         Full Text from Publisher         View Abstract	
<ul> <li>2012 (372)</li> <li>2011 (243)</li> <li>more options / values</li> </ul>	4. Raising awareness of climate change causes? Cross-national evidence for the normalization of societal risk perception of climate change	Times Cited: 0
Refine	■Associated Data Data Citation Index subscript	ion required
Web of Science Categories	By: Luis, Silvia; Vauclair, Christin-Melanie; ENVIRONMENTAL SCIENCE & POLICY Volume.ov rages: 14-61 ruumsmed.reb.2016	

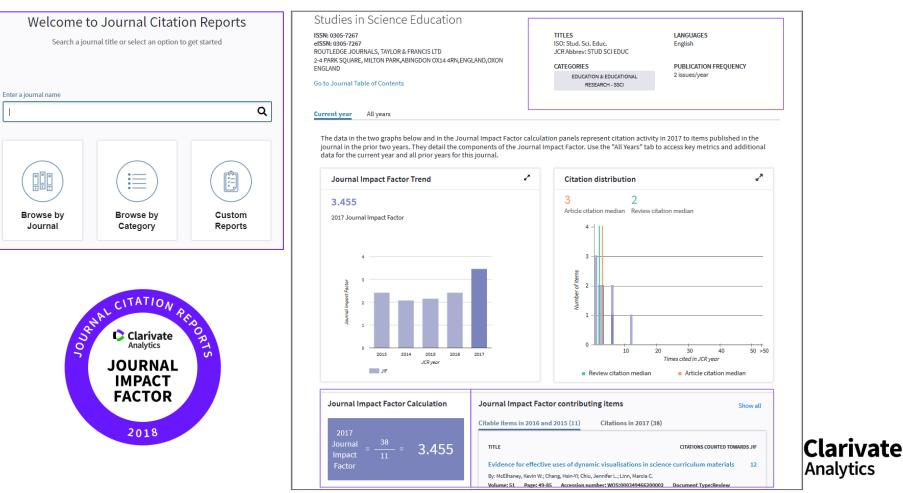
### Associated Data

Associated Data filter and record tagging helps you find Web of Science Core Collection records that cite Data Citation Index content.

- Exposing research data in search results puts millions of data sets and data studies directly into your discovery workflow
- Related data supports Open Science by bringing more transparency to the research process.



### **Journal Citation Reports 2018 Edition**



# What questions can I answer with Analyze Results?



### Where is my work influential?

Understand impact of authors' publications across disciplines, countries, and institutions.



### What research topics are being funded?

Identify trends, white space, and centers of excellence.



### Who should my institution be collaborating with?

Identify current partners and key opportunities for collaboration.

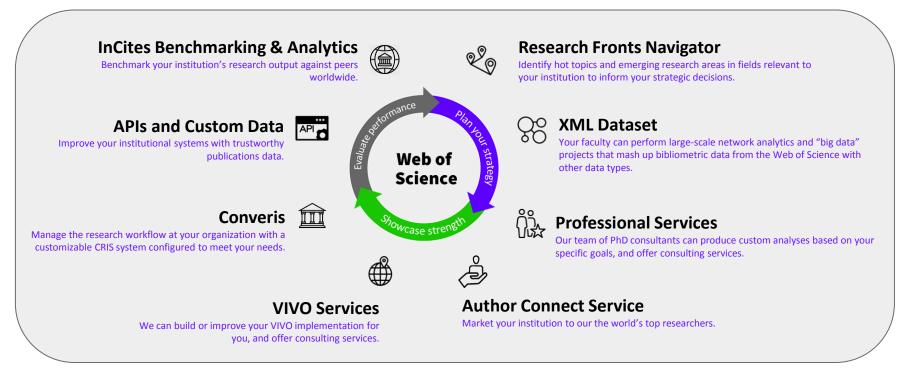


# **Analytics Solutions**



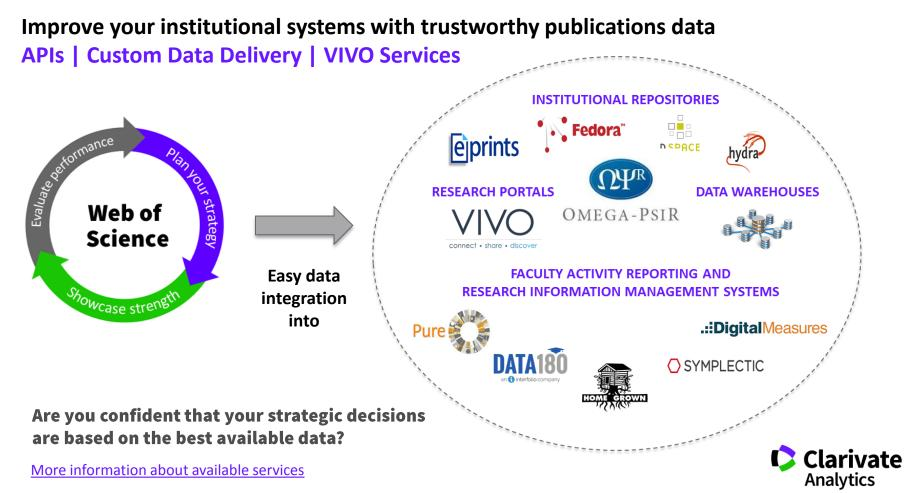
### **Clarivate Analytics Research Evaluation & Management Solutions**

High-quality metadata • Research Portals • Custom Dashboards • Expert Consulting



Evidence-based decision making requires trustworthy evidence. Support your strategic initiatives with the world's most trusted source of publication and citation data.





# Benchmark your institution's research output against peers worldwide

13

(\$)

Funding Agencies

BO

22 24

0

Research Areas

vy League: CNCI 1980-2014

Journals, Books, Conference

Proceedings

# **InCites Benchmarking & Analytics**

### With InCites, you can:

•Showcase your organization's strengths and identify potential areas for growth.

•Monitor collaboration activity and track new collaboration opportunities.

•Support accreditation activity, funding proposals, legislative agendas, alumni appeals, and faculty recruitment.

•Plan a research strategy with metrics that can be tracked over time.

•Assess library collections: see which publications your authors cite, and which publications cite your authors



Explore InCites Data Create dynamic tables and graphs based on your needs.

People

League: Output 1980-2014

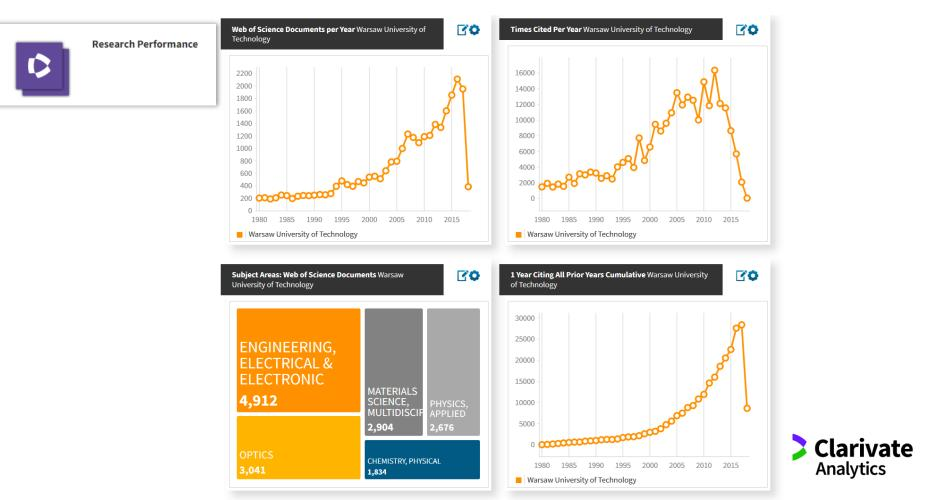
Organizations

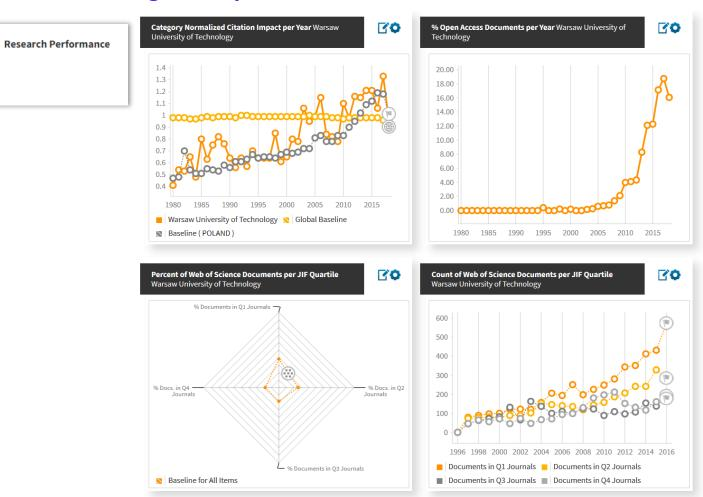
Yale University
 Dartmouth College

Regions

RO

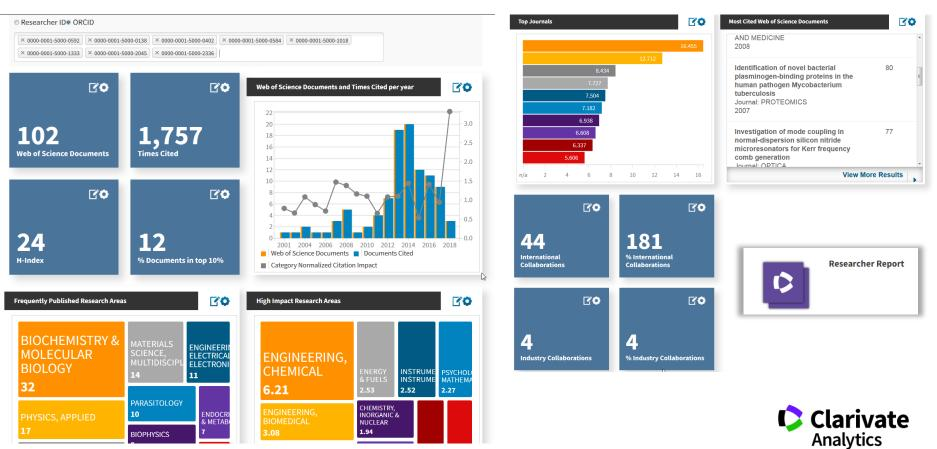
Author Fingerprint Example 3 Clinical Medicine authors from Yak

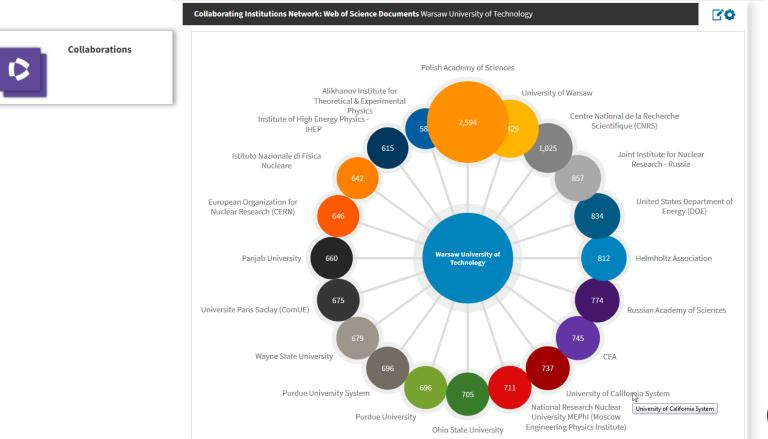




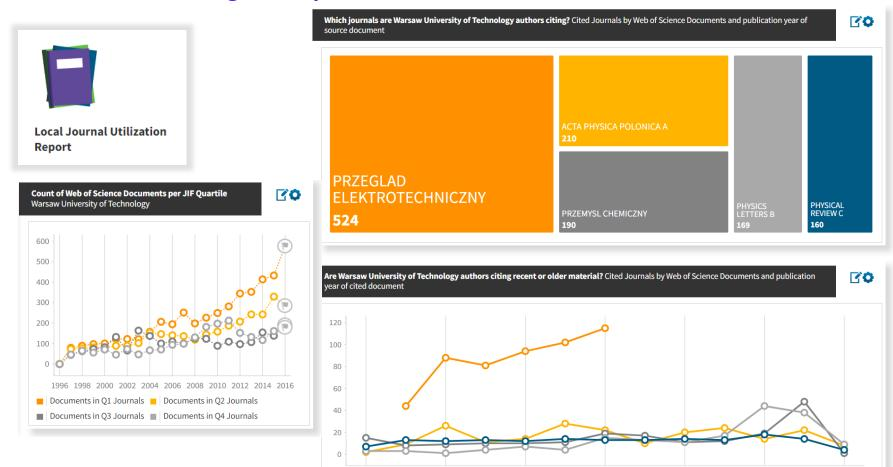
Clarivate

	Name	Rank	Category Normalized Citation Impact	▼ Web of Science Documents	% Docs Cited	Tim <mark>es</mark> Cited	% Highly Cited Papers	Rank	Web of Science Documents	Category Normalized Citation Impact
2.01 Civil			i	<i>(i)</i>	ĺ	i	<i>i</i>			
engineering	▶ I	1	3.66	344	94.19%	15,145	<mark>6.</mark> 98%	1	619	1.57
1.57	▶ 2	2	3.87	314	93.63%	14,456	7.64%	Refocus		
	≻ I	3	3.52	286	93.01%	10,157	6.29%	2	2,469	1.41
0.11.00	≻ I	4	2.7	213	70.89%	1,193	5.16%	3	95	1.26
2.11 Other engineering and	× 1	5	2.68	203	78.33%	1,741	5.42%			1.01
technologies	≻ I	6	4.4	200	100%	13,354	10%	4	6,976	1.21
1.41	≻ I	7	4.39	188	100%	13,407	10.64% <sup>n</sup>	5	3,324	1.16
	► (	8	4.41	185	92.97%	8,722	8.11%	6	123	1.14
	▶ .	9	4.07	173	91.91%	6,750	7.51%		125	1.14
2.09 Industrial	≻ I	10	1.92	172	97.09%	3,968	0.58% <sup>er</sup>	ies 7	47	1.12
biotechnology 1.26	► (	10	4.07	172	91.86%	6,595	6.98%	8	294	1.06
1.20	> I	12	1.13	152	78.95%	1,319	0%			arivate
	▶ :	13	3.96	147	95.24%	5,075	6.12%		Ar	alytics









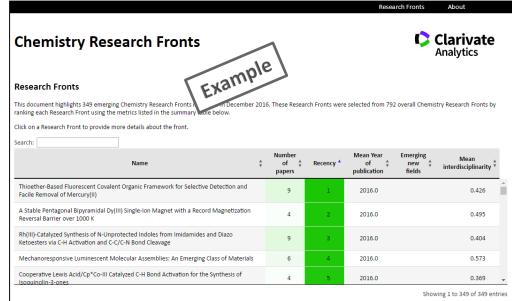
PRZEGLAD ELEKTROTECHNICZNY 🗧 ACTA PHYSICA POLONICA A 🔳 PRZEMYSL CHEMICZNY 🔲 PHYSICS LETTERS B 🔳 PHYSICAL REVIEW C

# Identify Emerging Research Areas Research Fronts Navigator

# Interactive dashboard of emerging topics in your area of interest

- Each topic is evaluated with the following metrics:
  - Citation and interdisciplinarity metrics
  - Co-citing papers
  - Recency of publications
  - Emerging new field
  - Country and institutional affiliations
  - Funding agencies



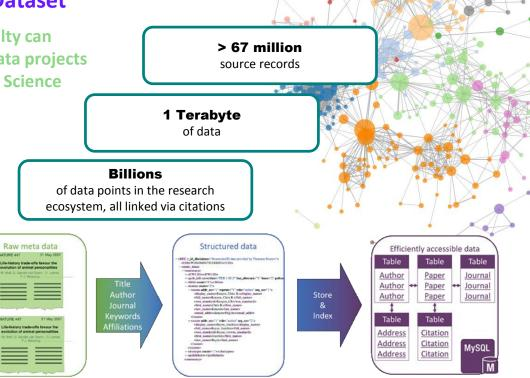




# Maximize your institution's capacity for Big Data research projects Web of Science Core Collection XML Dataset

With the Web of Science XML dataset, your faculty can perform large-scale network analytics and big data projects that mash up bibliometric data from the Web of Science with other data types.

- Web of Science data have been used globally by thousands of academic researchers, government and funding agencies, and industry analysts to gain insight and derive results in a myriad of scholarly, economic, and sociological pursuits.
- The XML dataset gives your researchers an advantage when applying for grants: owning the data as an institutional asset means your faculty don't have to use grant money to fund a data purchase.





# http://vivoweb.org/



Connect Share Discover

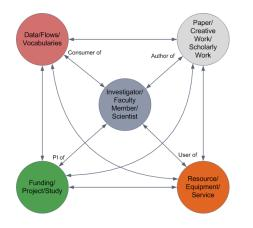
VIVO creates an integrated record of the scholarly work of your organization

## What is VIVO?

<u>VIVO</u> is member-supported, open source software and an ontology for representing scholarship. VIVO supports recording, editing, searching, browsing, and visualizing scholarly activity. VIVO encourages showcasing the scholarly record, research discovery, expert finding, network analysis, and assessment of research impact.

VIVO enables the discovery of research and scholarship across disciplines at that institution and beyond.

Open Source	Open Community	Open Data
VIVO, and all VIVO components are	The VIVO community is open to	VIVO produces Linked Open Data
provided as open source. Download at	everyone. You can follow the work of	which is easily shared and combined
GitHub	VIVO at the VIVO wiki.	across VIVO sites.



- Researchers use VIVO to find collaborators from other disciplines, both within their organization and from other organizations.
- Administrators use VIVO to fulfill their institutional missions around collaboration and promoting accomplishments

List of VIVO users



# **CATEGORY ARCHIVES**

home > category archives: "vivo" Baza Wiedzy

site search .

### VIVO czyli Semantyczna Baza Wiedzy



Biblioteki akademickie oraz Linked Open Data iblioteki odgrywają coraz większą rolę w różnych projektach Internetu semantycznego, w tym w inicjatywach Linked Open Data (pol. Powiązane Otwarte Dane). Są to działania wpisujące się w takie zagadnienia jak struktury danych, ontologie i kontrolowane słowniki wiedzy, edukacja, programowanie oraz wsparcie techniczne. W aspekcie nauk interdyscyplinarnych, popularne stały się aplikacje do

#### 🍐 Dominik Mirosław Piotrowski 👘 🏓 Leave comment

READ MORE

http://www.cmswbibliotekach.umk.pl/category/baza-wiedzy/vivo/

#### Witam w cms w bibliotekach

Serwis jest głównym polskim źródłem informacji w Sieci na temat systemów zarządzania treścią w bibliotekach.

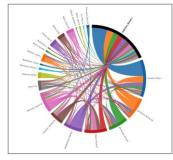
Chcesz uruchomić nowoczesną usługę w swojej bibliotece? Zapoznaj się z Blogiem oraz Katalogiem CMS, aby zobaczyć, jakie rozwiązania są najczęściej wybierane przez książnice oraz instytucje edukacji i nauki.

#### Jeśli chciałbyś

zaproponować ciekawy temat lub skonsultować problemy technologiczne, to proszę skontaktuj się ze mną.

### **Example: Fred Hutchinson Cancer Center** Converis with VIVO and implementation services





#### Local Co-author Network



Explore areas of expertise

### Anderson, Garnet L | PhD

#### Current Appointments & Affiliations

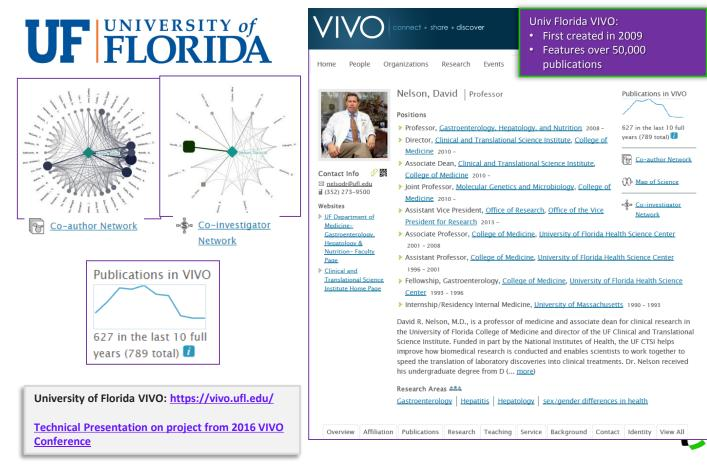
#### faculty administrative position

Senior Vice President and Director, Public Health Sciences Division , Fred Hutchinson Cancer Research Center 2013-01-01 -Associate Director for Cancer Control and Prevention, SWOG Statistical Center , Cancer Prevention Garnet L Anderson Program 2008-01-01 -(206) 667-4699 Associate Director, SWOG Statistical Center , Cancer Prevention Program 🖾 garnet@whl.org 0000-0001-5087-7837 faculty Principal Investigator, WHI Clinical Coordinating Center, Cancer Prevention Program 2011-01-01 -Local Co-author Network Member, Biostatistics and Biomathematics Program , Public Health Sciences Division 2002-01-01 -Member, Cancer Prevention Program, Public Health Sciences Division 2002-01-01 -Affiliate Professor, Biostatistics , University of Washington School of Public Health 2005-01-01 -Affiliate Professor, Biostatistics, University of Washington School of Public Health endowed chair Fred Hutch 40th Anniversary Endowed Chair, Fred Hutchinson Cancer Research Center, 2016-06-10 -Expertise Biomarkers Biostatistics Cancer Prevention Clinical Trial Design and Conduct Ovarian Cancer Public Health Women's Health Initiative Publications News Education & Training Expertise & Interests Activities & Awards Trials & Studies Videos Teaching & Lectures Past Positions View All Assessing Lead Time of Selected Ovarian Cancer Biomarkers: A Nested Case-Control Study. 2010 Anderson GL, McIntosh M, Wu LL, Barnett M, Goodman ... Journal of the National Cancer Institute. 102, 1. p. 26-38. Full Text via DOI: 10.1093/jncl/djp438 PMID: 20042715 Web of Science: 000273500400007

Project poster from 2016 VIVO Conference



### **Example: University of Florida** InCites with VIVO (Web of Science Expanded API for data enrichment)



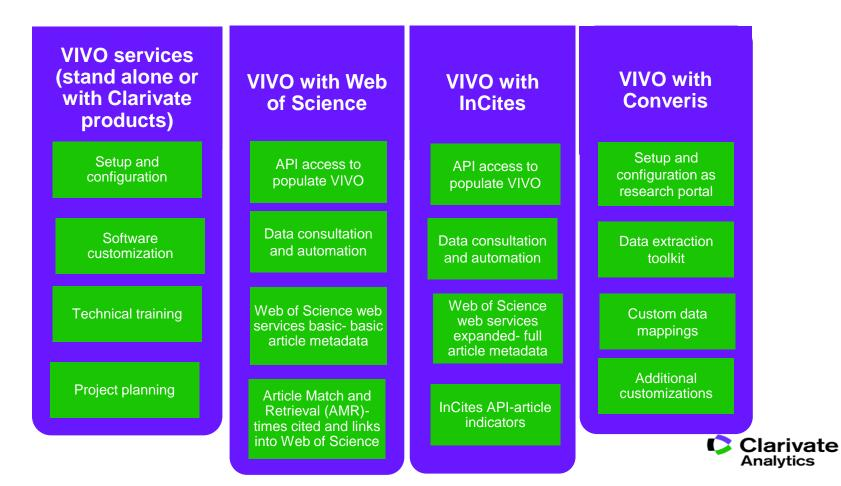
Clarivate

Analytics

### **Example: Clarivate Analytics VIVO demo site** VIVO with InCites (Web of Science expanded and InCites APIs for data enrichment)

Garfield University	Garfield University	
Home People Organizations Research Capability Map	Home People Organizations Research Capability Map	
Welcome to the Garfield University Research Portal	Biomedical Engineering and Biophysics   Scientific Focus Area Affiliation	
Hot Papers PI-RADS Prostate Imaging - Reporting and Data System: 2015, Version 2, EUROPEAN UROLOGY Dec. 2015 Dec. 2015 Alectinib in Crizotinib-Refractory ALK- Rearranged Non-Small-Cell Lung Cancer. A Phase II Global Study, JOURNAL OF CLINICAL	Altan-Bonnet, Grégoire, Ph.D. Investigator Alushin, Gregory, Ph.D. Early Independent Scientist Amara, Susan G, Ph.D. Senior Investigator Anfinrud, Philip, Ph.D. Senior Investigator Immere Alectinib in Crizotinib-Refractory ALK-Rearranged Non-Small-Cell Lung Cancer: A Phase Global Study   Academic Article Full Text via DOI: 10.1200/JCO.2015.63.9443 PMID: 26598747 Web of Science: 000374333400010 @ Holf Paper  EST Most Cited Paper  Immunov Collaboration  Immemational Collaboration	
	12-like macrophages are responsible for collagen degradation through a mannose receptor- ediated pathway	
	III Text via DOI: 10.1083/jcb.201301081 PMID: 24019537 Web of Science: 000324564900012 International Collaboration	
M2-like macrophages are responsible for collagen degradation through a mannose receptor-mediated pathway, JOURNAL OF CELL BIOLOGY Dec, 2012 BIOCHEMISTRY Dec, 2010	cited authors Madsen, Daniel H., Leonard, Daniel, Masedunskas, Andrius, Moyer, Amanda, Juergensen, Henrik Jessen, Peters, Diane E., Amornphimolitham, Panomwat, Selvarj, Arul, Yamada, Susan S., Brenner, David A., Burgdorf, Sven, Engelholm, Lars H., Behrendt, Niels, Holmbeck, Kenn, Weigert, Roberto, Bugge, Thomas H.	
	authors	larivate
		nalytics

### **Clarivate VIVO Services Offerings**



### Web of Science APIs: Basic vs. Expanded data fields

### Basic

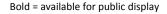
- UID (Unique Identifier)
- Title
- Issue
- Pages
- Publication Date
- DOI
- Source
- Volume
- Authors
- Author Keywords
- ISBN
- ISSN

### Expanded

- Abstract
- Article Number
- Author Address/Affiliation
- Author Order Number
- Book Author
- Book Chapter Count
- Book DOI
- Book Group Author
- Book Series
- Cited References
- Conference Date
- Conference Location
- Conference Sponsor
- Conference Title
- Document Type
- Editor

- Funding
- Group Author
- IDS Number
- Keywords Plus
- Language
- Meeting Abstract Number
- ORCID ID
- Organization Enhanced
- Part Number
- Publisher
- Related Records
- Reprint Address
- Reprint Author
- ResearcherID Number
- Special Issue
- Subject Category
- Supplement

E-mail Addresses





### Web of Science APIs: Article Match Retrieval

Metadata Field Input
DOI
UID (Unique Identifier)
PMID
Article Number
ISSN
ISBN
Author
Year
Book Title
Book Series Title
Article Title
Journal Title
Volume
Issue
Start Page



\* Times Cited counts can be displayed dynamically but not stored in a local system.

### **InCites API**

### InCites API Fields

UID (Unique Identifier)

**Times Cited\*** 

**Document Type** 

Journal Impact Factor

Journal Expected Citations

Journal Normalized Citation Impact

**Category Expected Citations** 

Percentile

**Category Normalized Citation Impact** 

ESI Most Cited (Yes/No)

ESI Hot Paper (Yes/No)

International Collaboration (Yes/No)

Institutional Collaboration (Yes/No)

Industry Collaboration (Yes/No)

**Open Access (Yes/No)** 

InCites Benchmarking & Analytics is included with the Web of Science Expanded API.

- InCites metrics provide context for citation counts at the article level.
  - Benchmark your performance against world averages.
  - Make accurate, "apples to apples" comparisons between research in different fields.
- The bolded fields at left can be shared publicly in your research portal.
- See the InCites <u>Indicators Handbook</u> for a description of each metric.



# Summary of data fields for public use in VIVO and other websites

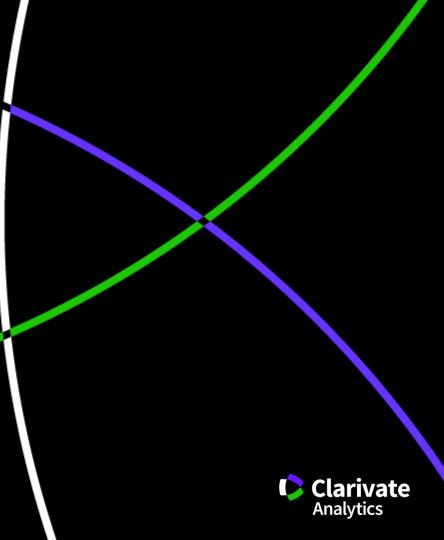
Fields from Web of Science expanded API	Fields from InCites API		
UID/UT (Unique record Identifier)	Open Access indicator (yes/no)		
Document Title	International collaboration indicator (yes/no)		
Issue	Industry collaboration indicator (yes/no)		
Pages	ESI highly cited paper indicator (yes/no)		
Publication Date	ESI hot paper indicator (yes/no)		
DOI			
Source			
Volume	For public portals, these fields can be		
Authors	reused for publications written by authors		
Author Keywords	from your organization.		
Times Cited *			
Document Type	Applicable to academic institutions and		
Book Author	government customers only.		
Book Group Author			
Group Author	Links back to the Web of Science are		
Conference Title	required.		
Book Series			
Article Number	* Times Cited can be shown but cannot be		
Language	harvested, aggregated or manipulated.		
ResearcherID Number	harvested, aggregated of manipulated.		
Subject Category and code			
ISSN			
ISBN			
Article Number			
Book DOI			
ORCID ID			
Author Order Number			
PubMed ID			

Clarivate Analytics

# Web of Science APIs

2018 Development Update

June 2018



# Web of Science APIs: Current State

	WoS Lite	WoS Expanded	AMR		
Description	This API supports rich searching across the fields of Web of Science and retrieving core article level metadata.	All capabilities and fields of the Lite API plus additional metadata, such as times cited, author addresses, and author affiliations.	Enables real-time lookup of bibliographic metadata including identifiers against WoS to build article links to Web of Science from external systems		
Technical	SOAP	HTTPS POST + XML			
Entitlement/Auth	u/p				
Data Scope	WoS Platform (depen	Core Collection			
Use Case	Discovery/A	Real-time data supplement			
Documentation	Link Link		Link		




# Web of Science APIs: 2018 (1 of 3)

	WoS Lite	WoS Expanded	AMR		
Description	·		This API supports richof the Lite API plussearching across theadditional metadata, suchfields of Web of Scienceas times cited, authorand retrieving core articleaddresses, authorlevel metadata.affiliations, and PMID +		Enables real-time lookup of bibliographic metadata including identifiers against WoS to build article links to Web of Science from external systems
Technical	SOAP + XML RE	HTTPS POST + XML			
Entitlement/Auth	<del>u/p</del> Token		u/p		
Data Scope	WoS Platform (depen	Core Collection			
Use Case	Discovery/Aggregation		Real-time data supplement		
Documentation	https://developer.cla	Link			



## Web of Science APIs: 2018 (2 of 3)



- User registers/signs in to developer.clarivate.com with an existing Clarivate email/password account
- 2

3

- User registers the application that will utilize the API (example: "University Portal Citation Matcher App")
- User subscribes/links to API of interest (example: "Web of Science Lite"). Authentication token issued/available once reviewed and approved based on User's institutional contractual entitlement.

Welcome to the

**Developer Portal** 

Empower yourself with our advanced tools to accelerate the pace of innovation in your organization. Access and learn about the APIs from our portfolio of industry-leading





# Web of Science APIs: 2018 (3 of 3)

- Existing APIs (SOAP) will continue to be supported beyond 2018, no hard cut-over
- Stateless APIs; token based authentication replaces u/p + sessions
- Native JSON or XML responses
- <u>NEW</u> endpoint (get only UTs)
- Documentation (Swagger) and administration available to developers via unified, Clarivate-wide developer portal
- WoS Expanded now includes PMID and ORCID/RID mapped to author positions (email addresses not included in response)
- AMR development taking place late 2018



# Web of Science APIs: Quicker to Query (1 of 2)

### **SOAP Example**

- 1. Configure and use a standard SOAP/WSDL based web services client program/library, or develop your own web service client for sending and receiving SOAP messages
- 2. Create session via WOKMWSAuthenticate using u/p as Base64-encoded string
- 3. Store session ID as header value Cookie: SID="{Base64-encoded string}"
- Compile XML SOAP envelope, ts=(cancer)
- 5. Run request against WOKSearch
- 6. Parse XML-only response





# Web of Science APIs: Quicker to Query (2 of 2)

### **REST Example**

- 1. Open Postman
- 2. Set header param as X-APIKey:{token}
- 3. Compile URL w/ search (https://api.clarivate.com/api/wos?databaseId=WOS&usrQuery=ts=(cancer)&count=1&firstRecord=1)
- 4. Send GET request
- 5. Parse JSON/XML response (default JSON, XML as header param)

Expanded - /				Examples (0) 🔻	
GET 🗸	https://api.clarivate.com/api/wos?databaseld=WOS&usrQuery=ts=(cancer)&count=1&firstRecord=1	Params	Send 💙	Save ~	



### **Reference links:**

### https://clarivate.com/products/incites/

https://clarivate.com/products/data-integration/

https://clarivate.com/

http://clarivate.libguides.com/home

Journal Analysis: More than just Impact Factor

A Journal Is as a Journal Does: Four Emergent Properties of Journals in Scholarly Communication

Marcin Kapczynski, Solutions Consultant EMEA | + 48 693 06 01 93 | marcin.kapczynski@clarivate.com



